



# F-FORM

F-Form balances comfort and ergonomics. Every part of F-Form has been designed to help the body to open up as the sitter reclines, providing the most comfortable and relaxed experience while promoting healthy posture and enhancing productivity. Available in three material finishes and with a range of options available to customise the chair, F-Form's intuitive controls, dynamic movement and sleek engineering make it a holistic seating solution for healthy, comfortable working.





#### Features

- 1 Upper back support
- 2 Soft-touch pads
- 3 3D adjustable armrests
- 4 Waterfall seat front
- 5 Synchro 2:1 mechanism
- 6 Five-star aluminium base
- 7 65 mm castors
- 8 Choice of optional headrests
- 9 Optional coat hanger
- 10 Height-adjustable backrest 4 positions
- 11 Integrated lumbar support/removable lumbar panel
- 12 Three lever control seat height, seat slide and back tilt
- 13 Tilt tension control

## Options

Mesh, fabric and leather upholstery combinations

Integrated mesh legrest

Black or white frame

Bespoke branded label

Ergo compact height and angle-adjustable headrest

Exec large height-adjustable headrest

Standard or tall gas stem

Break-loaded castors

Glides

#### Benefits

Adjustable features work together to support the human body. Infinite back lock for custom recline.

Designed for users weighing up to 23.5 st.

Supports a wide range of dynamic movement and postures.

## Certification

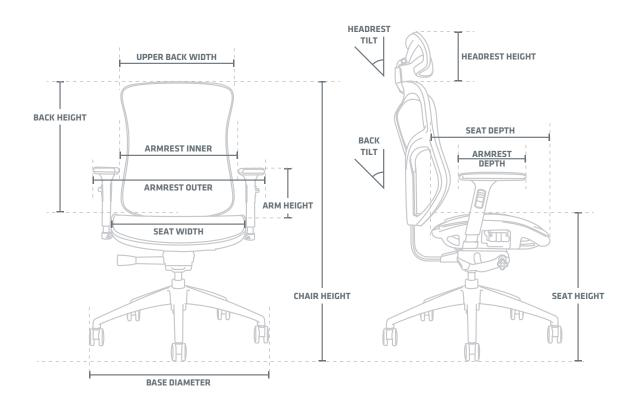
## BS 5459-2:2000+A2:2008

Specification for performance requirements and tests for office furniture. Office pedestal seating for use by persons weighing up to 150kg and for use up to 24 hours a day.

### Warranty

3-year standard: 3-shift. 5 year standard" single shift. Enhanced 10-year warranty available.

formseating.co.uk/f-form



CI	E IN	$\mathbf{D}$	АΙ

CHAIR HEIGHT (NO HEADREST)	1,010 - 1,160 mm
BASE DIAMETER	700 mm
BACK	
BACK HEIGHT (5 SETTINGS)	580 - 650 mm
UPPER BACK WIDTH	670 mm
BACK TILT ANGLE	UP TO 45 °
ARMRESTS	
ARMRESTS INSIDE MEASUREMENT	520 mm
ARMRESTS OUTSIDE MEASUREMENT	690 mm
ARMREST HEIGHT	190 - 250 mm
ARMREST DEPTH	250 – 300 mm
ARMREST ANGLE ADJUSTMENT	UP TO 40 °

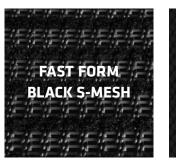
## SEAT

SEAT HEIGHT (MESH)	410 – 500 mm
SEAT HEIGHT (FABRIC)	440 - 530 mm
SEAT HEIGHT – TALL STEM OPTION (MESH)	480 - 570 mm
SEAT HEIGHT - TALL STEM OPTION (FABRIC)	510 - 600 mm
SEAT WIDTH	500 mm
SEAT DEPTH	490 - 560 mm
ERGO HEADREST	
ERGO HEADREST HEIGHT	90 - 130 mm
ERGO HEADREST WIDTH	270 mm
ERGO HEADREST ANGLE	UP TO 40 °
EXEC HEADREST	
EXEC HEADREST HEIGHT	185 – 220 mm
EXEC HEADREST WIDTH	400 mm

# **OPTIONS**




# **TEXTILES**





Our FAST FORM next-day delivery chairs are available in full S-mesh or S-mesh back with black fabric seat.

Other textile options are available subject to longer lead times. See our textile brochure for more information.



# SEATING CODE BUILDER

# STEP 1 - SPECIFY MODEL

Eg. I–Form with mesh headrest, mesh back and fabric seat:

FF-FMM

# STEP 2 - SPECIFY OPTION/S

Eg. Ergonomic headrest :

FF-FMM-ERG